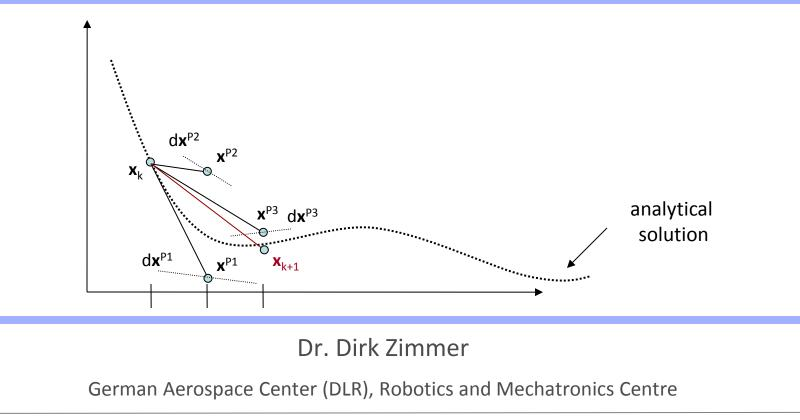
# Virtual Physics Equation-Based Modeling

TUM, December 16, 2014

Higher-Order Methods



#### Heun



**Robotics and Mechatronics Centre** 

Let us look at an extension of Forward Euler:

• We start by making a prediction step using forward Euler:

prediction:  $d\mathbf{x}_k = f(\mathbf{x}_k, t_k)$  (We will now omit /dt in dx/dt)  $\mathbf{x}_{k+1}^P = \mathbf{x}_k + h \cdot d\mathbf{x}_k$ 

 Using x<sup>P</sup>, we make a second guess of dx/dt and finally make a correction step, combining both guesses.

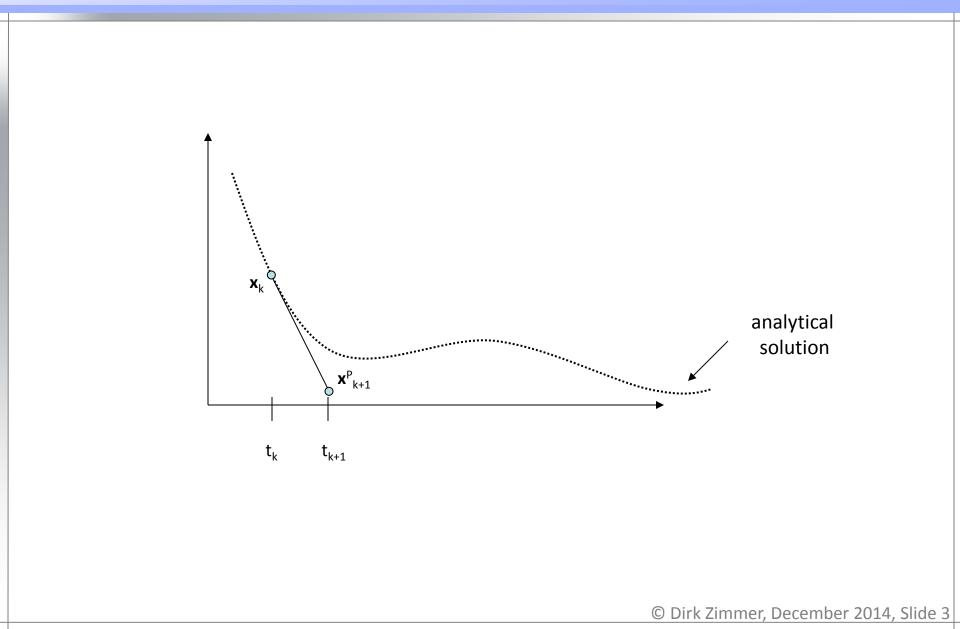
correction:  $d\mathbf{x}^{\mathsf{P}}_{k+1} = f(\mathbf{x}^{\mathsf{P}}_{k+1}, \mathbf{t}_{k} + h)$  $\mathbf{x}^{\mathsf{C}}_{k+1} = \mathbf{x}_{k} + h/2 \cdot (d\mathbf{x}_{k} + d\mathbf{x}^{\mathsf{P}}_{k+1})$ 

- This method is known as Heun's method.
- It involves two evaluations of f() but it is second order accurate.

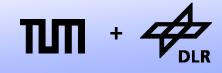
## **Heun: Illustration**



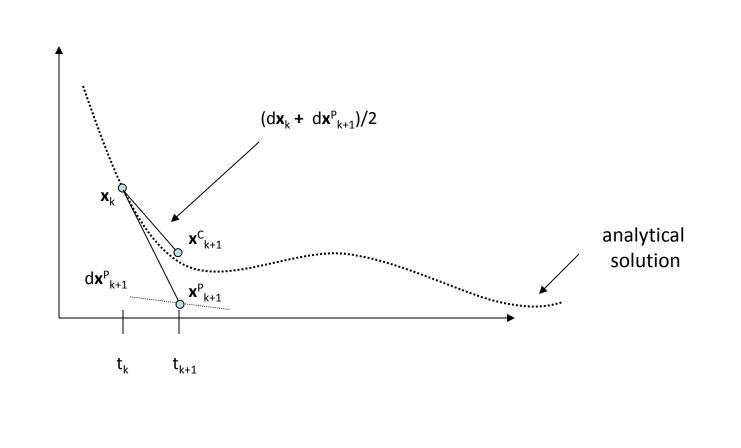
**Robotics and Mechatronics Centre** 



### **Heun: Illustration**



**Robotics and Mechatronics Centre** 



© Dirk Zimmer, December 2014, Slide 4

# **Heun: Accuracy**



Why is this method second order accurate?

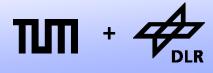
• Let us develop a 2<sup>nd</sup> order Taylor-Approximation for f().

$$\mathbf{x}_{k+1} = \mathbf{x}_k + h \cdot f(\mathbf{x}_k, \mathbf{t}_k) + h^2/2 \cdot df(\mathbf{x}_k, \mathbf{t}_k)/d\mathbf{t} + O(h^3)$$

 $\mathbf{x}_{k+1} = \mathbf{x}_k + h \cdot f(\mathbf{x}_k, \mathbf{t}_k) + h^2/2 \cdot (\partial f(\mathbf{x}_k, \mathbf{t}_k) / \partial \mathbf{x} \cdot d\mathbf{x}_k / d\mathbf{t} + \partial f(\mathbf{x}_k, \mathbf{t}_k) / \partial \mathbf{t}) + O(h^3)$ 

 $\mathbf{x}_{k+1} = \mathbf{x}_k + h \cdot f(\mathbf{x}_k, \mathbf{t}_k) + h^2/2 \cdot (\partial f(\mathbf{x}_k, \mathbf{t}_k) / \partial \mathbf{x} \cdot f(\mathbf{x}_k, \mathbf{t}_k) + \partial f(\mathbf{x}_k, \mathbf{t}_k) / \partial \mathbf{t}) + O(h^3)$ 

# **Heun: Accuracy**



**Robotics and Mechatronics Centre** 

Why is this method second order accurate?

• If we reformulate Heun just in terms of  $\mathbf{x}_{k}$ ,  $\mathbf{x}_{k+1}$  and f() we get:

$$\mathbf{x}_{k+1} = \mathbf{x}_k + h/2 \cdot (f(\mathbf{x}_k + h \cdot f(\mathbf{x}_k, \mathbf{t}_k), \mathbf{t}_k + h) + f(\mathbf{x}_k, \mathbf{t}_k))$$

• We now express  $f(\mathbf{x}_k + h \cdot f(\mathbf{x}_k, t_k), t_k + h)$  as linear 2D-Taylor Approximation of  $f(\mathbf{x}, t)$  around  $f(\mathbf{x}_k, t_k)$ :

$$f(\mathbf{x}_{k}+h\cdot f(\mathbf{x}_{k},t_{k}),t_{k}+h) = f(\mathbf{x}_{k},t_{k}) + h\cdot f(\mathbf{x}_{k},t_{k})\cdot \partial f(\mathbf{x}_{k},t_{k})/\partial x + h\cdot \partial f(\mathbf{x}_{k},t_{k})/\partial t$$

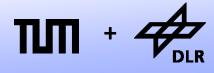
• Plugging into the original equation yields:

 $\mathbf{x}_{k+1} = \mathbf{x}_k + h/2 \cdot (f(\mathbf{x}_k, t_k) + h \cdot f(\mathbf{x}_k, t_k) \cdot \partial f(\mathbf{x}_k, t_k) / \partial x + h \cdot \partial f(\mathbf{x}_k, t_k) / \partial t + f(\mathbf{x}_k, t_k))$ 

 $\mathbf{x}_{k+1} = \mathbf{x}_k + h \cdot f(\mathbf{x}_k, \mathbf{t}_k) + h^2/2 \cdot (\partial f(\mathbf{x}_k, \mathbf{t}_k) / \partial \mathbf{x} \cdot f(\mathbf{x}_k, \mathbf{t}_k) + \partial f(\mathbf{x}_k, \mathbf{t}_k) / \partial \mathbf{t})$ 

• This is identical to the <sup>2nd</sup> order Taylor approximation!

## **Butcher tableau**



**Robotics and Mechatronics Centre** 

Is Heun the only 2<sup>nd</sup> order Method with two evaluations of f()?

• Let us generalize this procedure by introducing coefficients  $\alpha$  and  $\beta$ :

prediction:  $d\mathbf{x}_{k} = f(\mathbf{x}_{k}, t_{k})$  $\mathbf{x}^{P} = \mathbf{x}_{k} + h \cdot \beta_{11} d\mathbf{x}_{k}$ 

- correction:  $d\mathbf{x}^{P} = f(\mathbf{x}^{P}, t_{k} + \alpha_{1}h)$  $\mathbf{x}_{k+1} = \mathbf{x}_{k} + h \cdot (\beta_{21}d\mathbf{x}_{k} + \beta_{22}d\mathbf{x}^{P})$
- The coefficients are typically arranged in the Butcher tableau

• On the right, you see the Butcher tableau of Heun.

# **Midpoint Rule**



• If we repeat the analysis for the Heun formula with the generalized coefficients, we get:

 $\begin{aligned} \mathbf{x}_{k+1} &= \mathbf{x}_k \\ &+ h \cdot (\beta_{21} + \beta_{22}) \cdot f(\mathbf{x}_k, \mathbf{t}_k) \\ &+ h^2/2 \cdot (2 \beta_{11}\beta_{22}\partial f(\mathbf{x}_k, \mathbf{t}_k)/\partial \mathbf{x} \cdot f(\mathbf{x}_k, \mathbf{t}_k) + 2 \alpha_1 \beta_{22} \partial f(\mathbf{x}_k, \mathbf{t}_k)/\partial t) \end{aligned}$ 

• In order to be 2<sup>nd</sup> order accurate, the following equations must hold:

$$\beta_{21} + \beta_{22} = 1 2\beta_{11}\beta_{22} = 1 2\alpha_1\beta_{22} = 1$$

 This is evidently true for Heun, but there is a second solution. The midpoint rule:

$$\begin{array}{c|ccc}
0 & 0 & 0 \\
\hline
0.5 & 0.5 & 0 \\
\hline
1 & 0 & 1 \\
\end{array}$$

# **Higher-Order RK Methods**



**Robotics and Mechatronics Centre** 

Heun contains 2 sub-steps. If we allow *n* steps, we get more coefficients and can derive even higher-order methods:

step 0: 
$$d\mathbf{x}^{PO} = f(\mathbf{x}_k, t_k)$$

...

...

step i: 
$$\mathbf{x}^{\text{Pi}} = \mathbf{x}_{\text{k}} + h \cdot (\beta_{i1} d\mathbf{x}^{\text{P0}} + \beta_{i2} d\mathbf{x}^{\text{P1}} + ... + \beta_{ii} d\mathbf{x}^{\text{P(i-1)}})$$
$$d\mathbf{x}^{\text{Pi}} = f(\mathbf{x}^{\text{Pi}}, t_{\text{k}} + \alpha_{\text{i}}h)$$

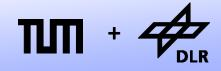
final step n: 
$$\mathbf{x}_{k+1} = \mathbf{x}_k + h \cdot (\beta_{n1} d\mathbf{x}^{P0} + \beta_{n2} d\mathbf{x}^{P1} + ... + \beta_{nn} d\mathbf{x}^{P(n-1)})$$



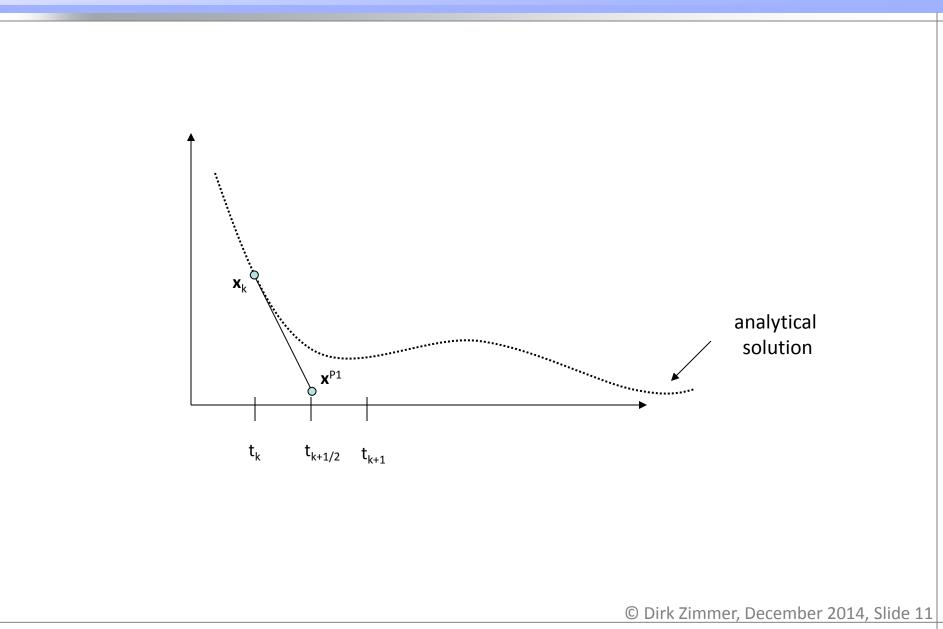


The best known algorithm from this class of numerical integration methods is the 4th-order accurate Runge-Kutta (RK4) algorithm characterized by the following Butcher tableau:

0	0	0	0	0	
1/2	1/2	0	0	0	
1/2	0	1/2	0	0	
1	0	0	1	0	
1	1/6	1/3	1/3	1/6	

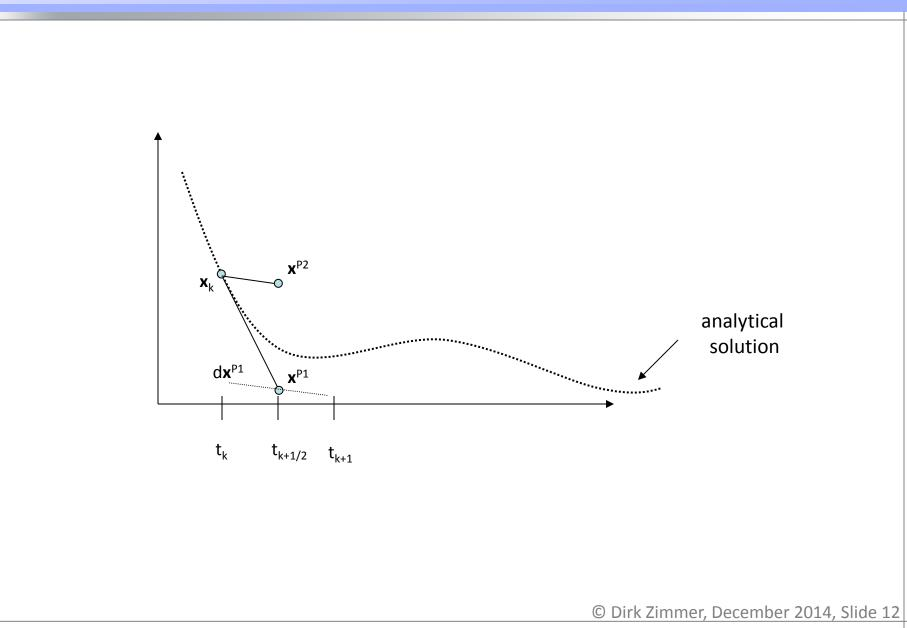


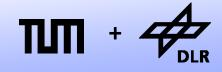
**Robotics and Mechatronics Centre** 



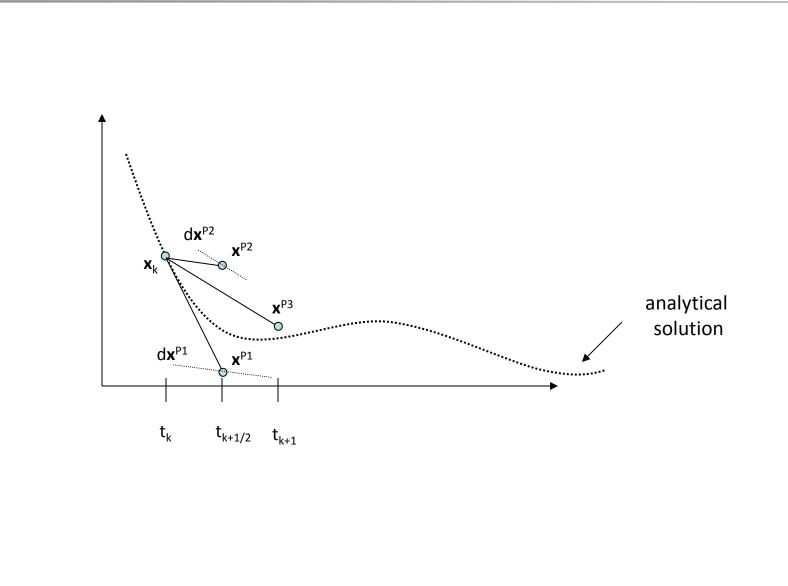


**Robotics and Mechatronics Centre** 

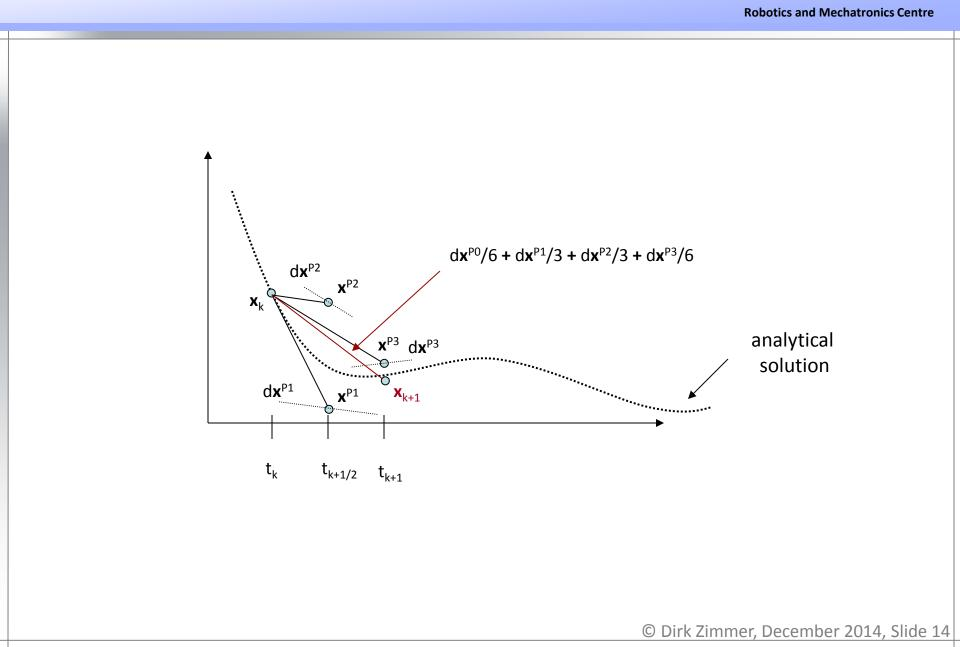




**Robotics and Mechatronics Centre** 



© Dirk Zimmer, December 2014, Slide 13



# **Various RK Methods**

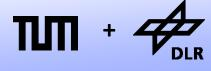


#### Over time, many RK methods have been developed:

Developer	Year	Order	# of Stages
Euler	1768	1	1
Runge	1895	4	4
Heun	1900	2	2
Kutta	1901	5	6
Huta	1956	6	8
Shanks	1966	7	9
Curtis	1970	8	11

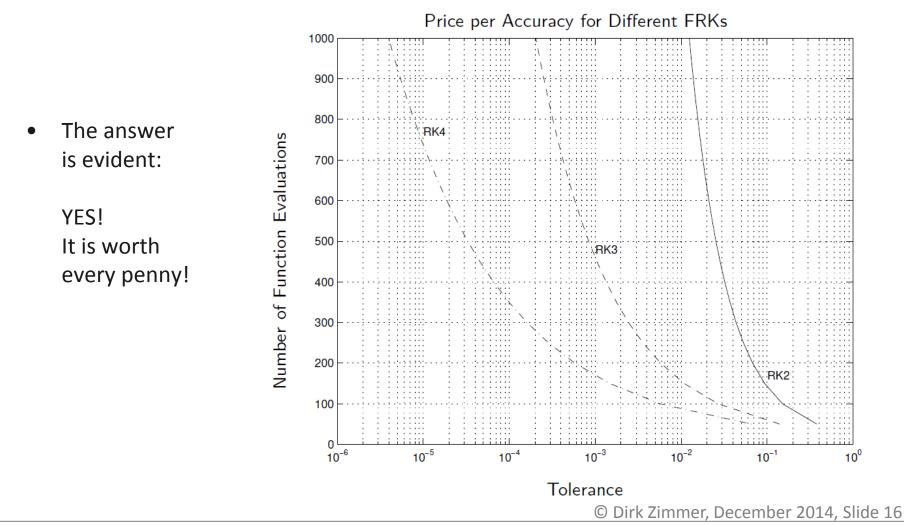
- The number of non-linear equations grows rapidly with the order of the methods. Already for RK methods of order 5, there no longer exists a solution in 5 stages. More stages must be added in order to increase the number of parameters.
- In recent years, a sequence of yet higher-order RK methods were developed quite rapidly using computer algebra methods (Maple, Mathematica).

# **RK: Computational Effort**



**Robotics and Mechatronics Centre** 

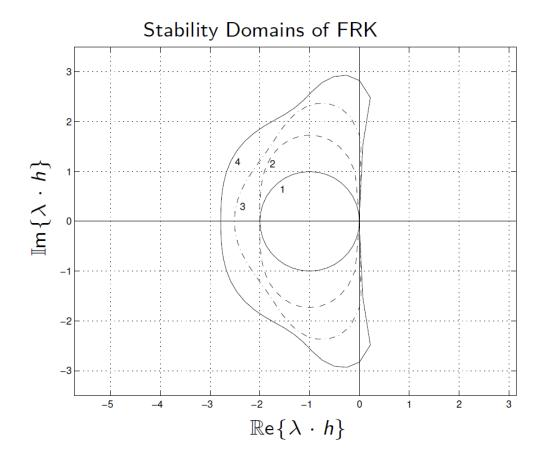
A *n*<sup>th</sup>-order method is more precise than a first-order method but it involves also more function evaluations per integration step. Is it worth its price?



### **RK: Stability**



What about the stability?



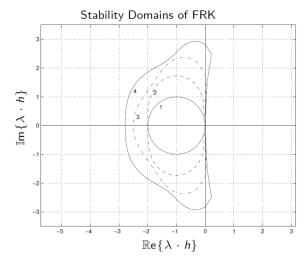
© Dirk Zimmer, December 2014, Slide 17

# **RK: Stability**



What about the stability?

 n<sup>th</sup>-order methods in n stages have the same stability domain.
 For orders higher than 5 the stability domain depends on the concrete Butcher tableau.



- Although, higher order methods gain a lot in precision, the stability domain grows rather modestly.
- For stiff systems, all RK-methods are almost as bad as FE. We are still bound to use very small step-sizes.
- However, for oscillating systems (with eigenvalues near the imaginary axis), the situation improves significantly from RK2 on.

# **Local Integration Error Estimation**



**Robotics and Mechatronics Centre** 

In order to control the step-size, we would like to have an estimate of the local integration error for each step.

- One way, is to perform the same step twice using two different integration methods.
- Using their results ( $\mathbf{x}_1$  and  $\mathbf{x}_2$ ) we may estimate the relative error  $\varepsilon_{rel}$

 $\boldsymbol{\varepsilon}_{rel} = |\mathbf{x}_1 - \mathbf{x}_2| / \max(|\mathbf{x}_1|, |\mathbf{x}_2|, \delta) \qquad \delta \text{ is a small fudge value > 0}$ 

• We can now compare  $\varepsilon_{rel}$  with the desired tolerance tol<sub>rel</sub> and control the stepsize accordingly





It is not efficient to perform the same step twice. Hence, Fehlberg managed to integrate an RK4 method into an RK5 method.

• Here is the Butcher Tableau for Runge-Kutte-Fehlberg 4/5:

0	0	0	0	0	0	0
1/4	1/4	0	0	0	0	0
3/8	3/32	9/32	0	0	0	0
12/13	1932/2197	-7200/2197	7296/2197	0	0	0
1	439/216	-8	3680/513	-845/4104	0	0
1/2	-8/27	2	-3544/2565	1859/4104	-11/40	0
<b>x</b> <sub>1</sub>	25/216	0	1408/2565	2197/4104	-1/5	0
<b>x</b> <sub>2</sub>	16/135	0	6656/12825	28561/56430	-9/50	2/55

• Now the estimation of the local integration error is virtually for free.

© Dirk Zimmer, December 2014, Slide 20



Using  $\varepsilon_{rel} = |\mathbf{x}_1 - \mathbf{x}_2| / \max(|\mathbf{x}_1|, |\mathbf{x}_2|, \delta)$ , we can develop a step-size control for RKF 4/5

- $\mathbf{x}_1$  is a 4<sup>th</sup> order approximation whereas  $\mathbf{x}_2$  is a 5<sup>th</sup> order approximation
- Hence the relative error  $\varepsilon_{rel}$  is proportional to  $h^5$
- It is therefore meaningful to state:

$$\varepsilon_{rel}$$
 /tol<sub>rel</sub> = ( $h_{old}$  /  $h_{new}$ )<sup>5</sup>

$$h_{\text{new}} = \sqrt[-5]{\text{tol}_{rel}} \epsilon_{rel} h_{\text{old}}$$

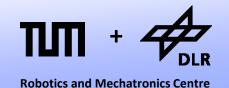
- In this way, if the error is too large, the next step is reduced, and if the error is unnecessarily small, the next step is increased.
- This is an *optimistic strategy* since steps are never repeated, even if the error is excessively large

# **Single-Step**

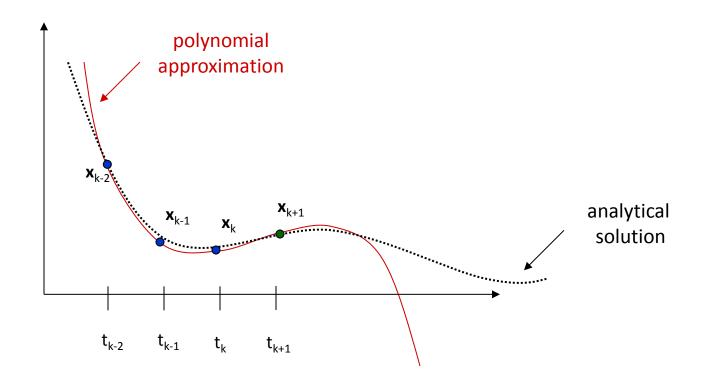


- So far, every integration step was independent from its preceding integrations steps.
- At each step, we have performed a single-step (with some sub-steps). The information contained in the previous integration steps has been discarded.
- Hence the RK methods are called *single-step methods*.
- But there are also *multi-step methods*....

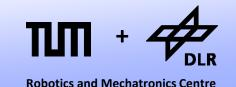
### **Multi-Step**



- The idea behind every multi-step method is to generate a higher-order method by a polynomial approximation of the previous steps.
- The figure below illustrates this principle:



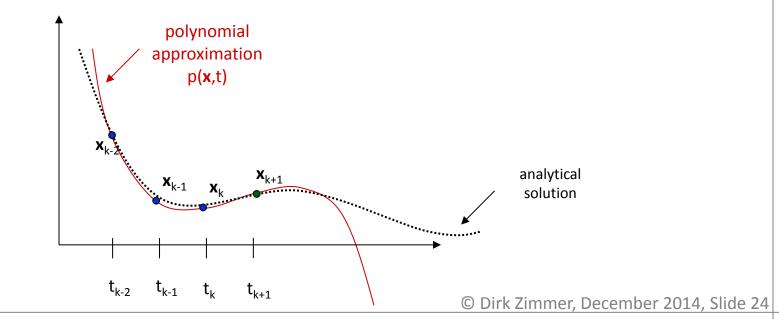
# **Backwards Difference Formula**



- Let p() be the polynomial that approximates the last n-1 steps:  $\mathbf{x}_{k+1}$ ,  $\mathbf{x}_k$  ...  $\mathbf{x}_{k-n+1}$
- We can then generate a n<sup>th</sup>-order method by solving the following equation for x<sub>k+1</sub>:

$$f(\mathbf{x}_{k+1}, t_{k+1}) = dp(\mathbf{x}_{k+1}, t_{k+1})/dt$$

• Hence this represents an implicit method (like BE).



#### © Dirk Zimmer, December 2014, Slide 25

# **Backwards Difference Formula**

- Let p() be the polynomial that approximates the last n-1 steps:  $\mathbf{x}_{k+1}$ ,  $\mathbf{x}_k$  ...  $\mathbf{x}_{k-n+1}$
- We can then generate a n<sup>th</sup>-order method by solving the following equation for x<sub>k+1</sub>:

$$f(\mathbf{x}_{k+1}, t_{k+1}) = dp(\mathbf{x}_{k+1}, t_{k+1})/dt$$

- Hence this represents an implicit method (like BE).
- Remark: Since this is an implicit method, it can also be directly applied to the implicit DAE form 0 = F(dx/dt,x,u,t):

$$0 = F(dp(\mathbf{x}_{k+1}, t_{k+1})/dt, \mathbf{x}_{k+1}, \mathbf{u}_{k+1}t_{k+1})$$

These kind of solvers can also be applied on systems that have not undergone index-reduction (but it is not necessarily an efficient way to do so..)



#### © Dirk Zimmer, December 2014, Slide 26

5/1	1,3	

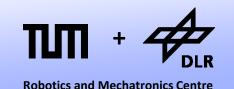
#### **Backwards Difference Formula**

- If we perform the integration with a fixed step-size, all points for the polynomial approximation are equally-distant spaced in time. This enables the usage of Newton-Gregory polynomials for p().
- $dp(\mathbf{x}_{k+1}, t_{k+1})/dt$  can be expressed as weighted sum of  $\mathbf{x}_k$ :

 $dp(\mathbf{x}_{k+1}, t_{k+1})/dt \cdot \mathbf{h} = \alpha_1 \mathbf{x}_{k+1} + \alpha_2 \mathbf{x}_k + \dots + \alpha_n \mathbf{x}_{k-n+1}$ 

This leads to the famous BDF methods:

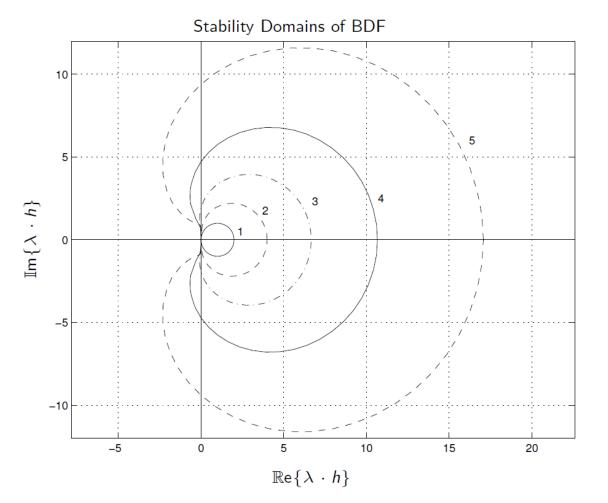
	α1	α2	α <sub>3</sub>	$\alpha_4$	<b>α</b> <sub>5</sub>	α <sub>6</sub>	
BDF 1	1	-1					
BDF 2	3/2	-2	1/2				
BDF 3	11/6	-3	3/2	-1/3			
BDF 4	25/12	-4	3	-4/3	1/4		
BDF 5	137/60	-5	5	-10/3	5/4	-1/5	



# **BDF: Stability**



What about the stability?



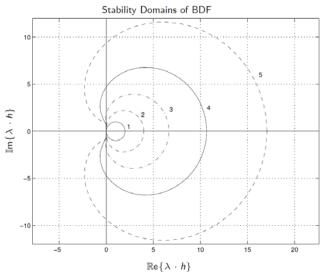
© Dirk Zimmer, December 2014, Slide 27

# **BDF: Stability**

**Robotics and Mechatronics Centre** 

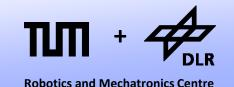
What about the stability?

- BDF 1 is Backward Euler
- BDF 2 is still maintains the analytical stability
- The region of unstability grows significantly with the number of the order.



- From BDF 3 on, the unstable region overlaps the imaginary axis.
- Hence the higher order BDF methods (from 5 on) behave strangely for oscillatory systems.
- Thanks to their suitability for the simulation of stiff systems and due to their simplicity, the BDF algorithms are among the most widely used numerical ODE solvers for the simulation of dynamic systems.

# **Multi-Step: Startup**

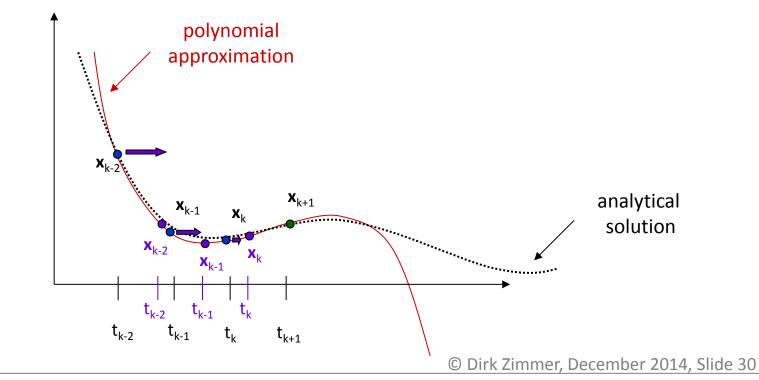


- There are some extra problems involved with multi-step methods in general
- One of them is the startup problem.
- We simply assumed, that there for an n<sup>th</sup>-order method, there are n-1 past values available. At start, this assumption is obviously violated.
- Essentially, there are two solutions:
  - Work yourself up: Start with BDF 1, then continue with BDF 2, BDF 3 and so on...
     Unfortunately, the usage of BDF 1 may enforce small step-sizes initially.
  - Kick-start using a single-step method of the appropriate order.
     For instance use 3 steps of RK4 to start BDF 4. However, since RK4 cannot cope with stiff systems, small step-sizes might again be enforced.
  - Most probably the best choice is to use and implicit Runge-Kutta (see later on) method as Kick-start

# **Multi-Step: Startup**



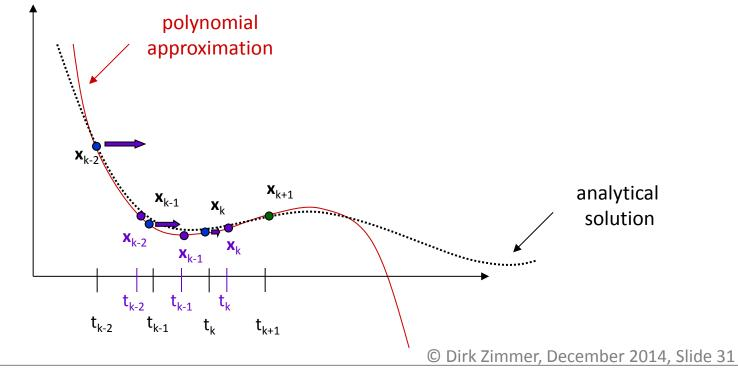
- The other problem is step-size control.
- We have assumed a fixed step-size so far.
- If we want to adapt the step-size, we have to "relocate" our past integration values x<sub>k</sub>, x<sub>k-1</sub>, ... x<sub>k-n+1</sub>



# **Multi-Step: Startup**



- This relocation of x<sub>k</sub>, x<sub>k-1</sub>, ... x<sub>k-n+1</sub> can be performed with linear operations only and does not involve any loss of precision since the polynomial g() remains unchanged.
- However, the adaption of step-size is relatively costly. Controlling the step-size for each step is not recommendable. Consequently, a more conservative step-size has to be chosen so that overhasty changes can be avoided and the same step-size can be maintained over larger time-spans



#### **Overview**

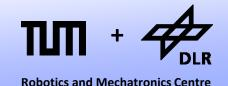


So far, we have investigated two major classes of integration methods

	Explicit	Implicit
Single-Step	Runge-Kutta	
Multi-Step		BDF (DASSL)

© Dirk Zimmer, December 2014, Slide 32





What about explicit multi-step methods. They would be great for realtime simulation or?

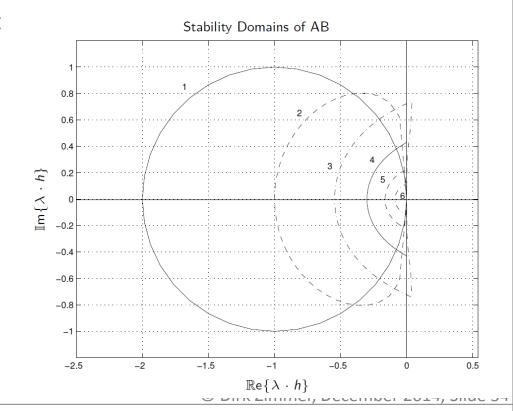
	Explicit	Implicit
Single-Step	Runge-Kutta	
Multi-Step	?	BDF (DASSL)

# **Adams-Bashforth**




There are explicit multi-step methods available. There are called, for instance, Adams-Bashforth (AB).

- Whereas the implicit multi-step methods are based on polynomial interpolation, the explicit methods are based on polynomial extrapolation. This is potentially dangerous.
- It is therefore no surprise, that AB performs very poorly with respect to stability.
- Indeed, the numerical stable region shrinks for higher-order methods
- AB is practically **only** used for non-stiff, linear systems.







Wouldn't implicit single step methods be very suited for the simulation of stiff systems?

	Explicit	Implicit
Single-Step	Runge-Kutta	?
Multi-Step	Adams-Bashforth	BDF (DASSL)

# **Implicit RK**



The classic RK methods enabled an explicit computation since the Butcher Tableau does not contain entries at or above the diagonal.

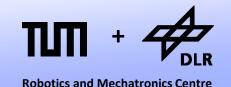
• Here is the Butcher Tableau of 3rd order Radau IIa. It requires an implicit solver.

1/3	5/12	-1/12
1	3/4	1/4
1	3/4	1/4

 $d\mathbf{x}^{P0} = f(\mathbf{x}_{k} + 5h/12d\mathbf{x}^{P0} - h/12d\mathbf{x}^{P1}, t_{k} + h/3)$  $d\mathbf{x}^{P1} = f(\mathbf{x}_{k} + 3h/4d\mathbf{x}^{P0} + h/4d\mathbf{x}^{P1}, t_{k} + h)$  $\Rightarrow \mathbf{x}_{k+1} = \mathbf{x}_{k} + 3h/4d\mathbf{x}^{P0} + h/4d\mathbf{x}^{P1}$ 

dx<sup>P0</sup> and dx<sup>P1</sup> need to be found by an iterative solver. Hence, Radau IIa (3rd order) requires twice as many iteration variables as BE and a single step is though (roughly) 2<sup>3</sup>=8 times more expensive as an BDF step of the same order.

# Implicit RK

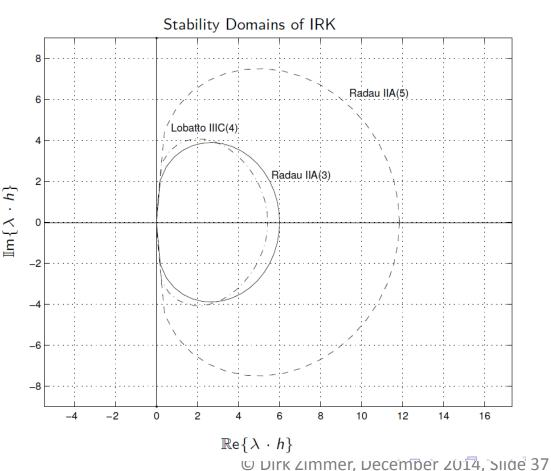


The classic RK methods enabled an explicit computation since the Butcher Tableau does not contain entries at or above the diagonal.

• Here is the Butcher Tableau of 3rd order Radau IIa. It requires an implicit solver.

1/3	5/12	-1/12
1	3/4	1/4
1	3/4	1/4

- Implicit RK methods behave excellently w.r.t. stability
- However, a step of IRK is significantly more expensive than a step of BDF of the same order.
- However, IRK feature a more flexible step-size control and can compensate for this in highly non-linear or discontinuous systems



#### **Overview**



**Robotics and Mechatronics Centre** 

So.. this is what we have learned today:

	Explicit	Implicit
Single-Step	Runge-Kutta	Implicit Runge-Kutta (Radau IIa)
Multi-Step	Adams-Bashforth	BDF (DASSL)

# **Questions ?**